
Quick Reference Guide – Positioning Sling

Description

The full body positioning sling is available in two versions, single patient use and reusable. The positioning sling is used for easier patient repositioning and makes for safer supine transfers. It allows caregivers to position patients up in bed, side to side turning, upper body lifting for chest x-rays, lateral transfer form bed to stretcher or bed to bed.



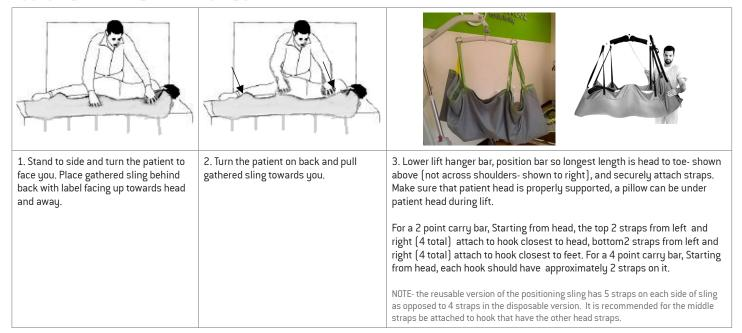
Standard: NSB-400-S Standard, single patient use: NSB-451-U Bariatric reduced width: NSB-408 Bariatric standard: NSB-409-S Standard with clip: NSB-400C-S Bariatric with clip: NSB-400C-W



Page 1

Different color loops on reusable and single use models.

Applying the sling from a lying position



Transferring



As lift ensure straps secure and clear of patient head. Lift patient up off bed to move up or down, to another bed, stretcher or reclined conversion chair

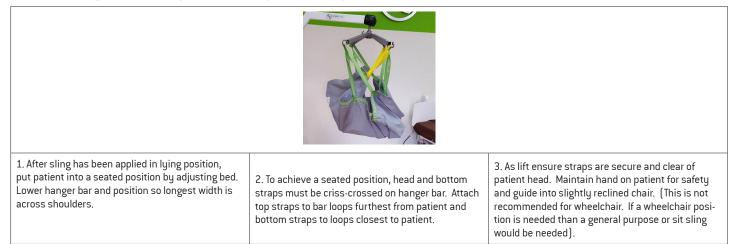
Quick Reference Guide – Positioning Sling

Repositioning



patient on slide.

Transferring in seated position (4 point carry bar ONLY):





IMPORTANT! This quick reference guide does not replace the user manual which can be downloaded at www.humancaregroup.com

leg straps.

AUSTRALIA Unit 9, 271 Wells Road Chelsea Heights, Victoria 3196 Phone:- +61 3 8773 1111 Fax:- +61 3 9773 4008 Email: info.au@humancaregroup.com CANADA 10-155 Colonnade Road Ottawa, ON K2E 7K1 Phone:- 613.723.6734 Fax:- 613.723.1058 Email: info.ca@humancaregroup.com SWEDEN Årstaängsvägen 21C 117 43 Stockholm Phone:- +46 8 665 35 00 Fax:- +46 8 665 35 10 Email: info.se@humancaregroup.com UNITED STATES 4210 S. Industrial Drive, Suite 160 Austin, TX 78744 Phone:- 512.476.7199 Fax:- 512.476.7190 Email: info.us@humancaregroup.com